# University of California, Riverside Bourns College of Engineering



## DEVELOPMENT OF NH<sub>3</sub> EMISSIONS ESTIMATION CAPABILITY IN A COMPREHENSIVE MODAL EMISSIONS MODEL

Tao Huai<sup>a</sup>, Theodore Younglove<sup>b</sup>, George A. Scora<sup>a</sup>, Thomas D. Durbin<sup>a</sup>, and Matthew Barth<sup>a</sup>

a: Department of Chemical and Environmental Engineering, College of Engineering, Center for Environmental Research and Technology (CE-CERT) b: The Statistical Consulting Collaboratory

University of California, Riverside, CA 92507

Funding: Coordinating Research Council, U.S. Environmental Protection Agency

#### Abstract

To provide accurate estimates of Ammonia (NH<sub>3</sub>) emissions for inventory purposes, it is important to incorporate the effects of different driving modes on NH<sub>3</sub> emissions levels. Unlike the bag-based emission inventory models such as EMFAC and MOBILE, the newer generation of modal models such as CE-CERT's Comprehensive Modal Emissions Model (CMEM) are based on modal events, with the data collected at second-by-second time resolution. CMEM uses a parameterized physical approach where the emission process is broken down into different components that correspond to physical phenomena associated with vehicle operation and emission production. In this project, we describe the development of NH<sub>3</sub> modules for CMEM. This represents one of the first attempts to incorporate vehicle NH<sub>3</sub> emission at emission and emission acapabilities of CMEM to meet the demand for greater levels of spatial and temporal resolution necessary for evaluating the effects of vehicle fleet and traffic changes on NH<sub>3</sub> emissions.

### Methodology

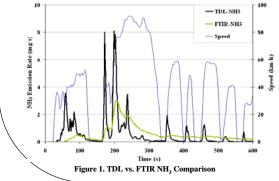
•8 Late model vehicles were tested on the FTP, US06, and MEC01v7 driving cycles.

•Vehicles were selected from the LEV, ULEV, and SULEV technology groups.

Vehicle			Emission group
2000	Honda	Accord	SULEV
2001	Nissan	Sentra CA	SULEV
2001	Chrysler	Sebring	ULEV
2001	Acura	CL	ULEV
2000	Jeep	Grand Cherokee	LEV
2001	Ford	Taurus	LEV
2001	Chevrolet	Cavalier	LEV
2001	Chevrolet	Silverado	LEV

 $\bullet NH_3$  was measured with both Fourier Transform Infrared (FTIR) system and Tunable Diode Laser (TDL).

 $\bullet TDL~NH_3$  data was taken at the 1 second level of resolution, allowing for analysis of modal behavior.



### **Emissions Results**

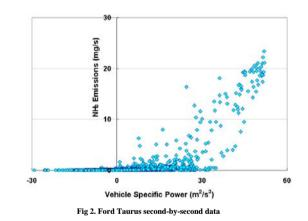
•NH<sub>3</sub> emissions were found to follow a two-slope pattern, with a slow increase in NH<sub>3</sub> with increasing vehicle specific power (VSP) up to a break point, followed by a faster increase in emissions with power after the breakpoint.

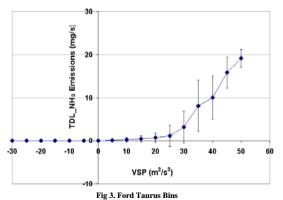
•NH<sub>3</sub> emissions were fit using a piecewise linear regression with two linear slopes, an intercept, and a break point estimated from the data.

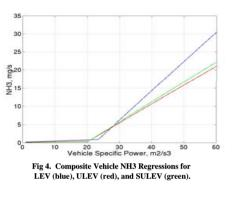
•All regressions were fit using the bin averaged data because of the greater number of seconds of driving on the test cycles at low power.

-Averaging  $\rm NH_3$  emissions within VSP bins averaged out differences in variability between the two parts of the regression.

•Composite vehicles were derived by averaging the intercept, slopes, and break points for all vehicles within technology groups.







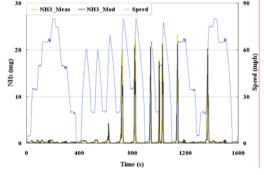


Fig 5. CMEM Validation over MEC01v7 cycle observed cumulative  $NH_3 = 55.7mg/mi$ , modeled  $NH_3 = 52.2mg/mi$ , difference = 6.2%

#### **Summary and Conclusions**

Modeling Results

- A TDL can be used to collect NH<sub>3</sub> data with sufficient time resolution to enable modal modeling.
- Vehicle emissions of NH<sub>3</sub> can be modeled with a piecewise linear regression on Vehicle Specific Power.
- Composite vehicles were created using the average of the slopes and breakpoints of the individual regressions.
- NH<sub>3</sub> emissions for the composite vehicles were modeled for the test cycles.
- Future work will include development of NH<sub>3</sub> modules for older vehicle/technology classes for CMEM.

Center for Environmental Research and Technology

